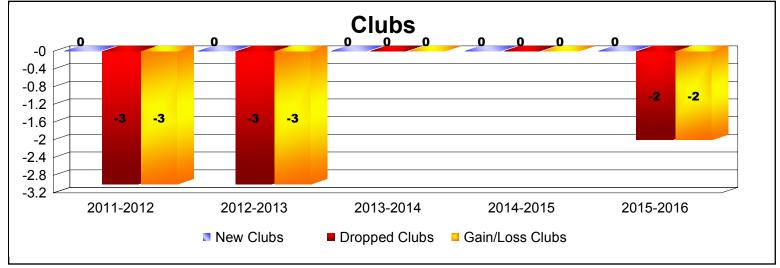
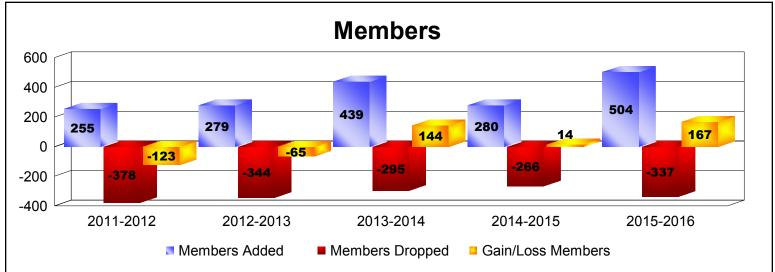
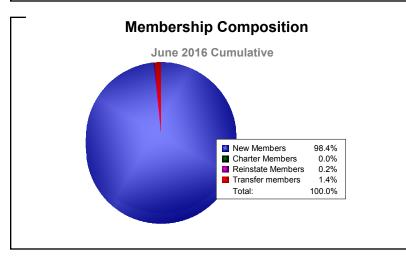
District 336 D

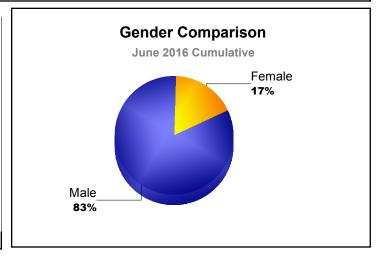
As of June 2016 Cumulative

Year	New Clubs	Dropped Clubs	Gain/ Loss Clubs	New Members	Charter Members	Reinstate Members	Transfer Members	Total Member Added	Total Members Dropped	Gain/ Loss Members
2011-2012	0	-3	-3	247	0	1	7	255	-378	-123
2012-2013	0	-3	-3	264	0	3	12	279	-344	-65
2013-2014	0	0	0	430	0	3	6	439	-295	144
2014-2015	0	0	0	269	0	4	7	280	-266	14
2015-2016	0	-2	-2	496	0	1	7	504	-337	167
Average	0	-2	-2	341	0	2	8	351	-324	27









MBR0065 Page 1 of 1 9/15/2016 10:43:53AM